

Parent GO 4 Schools Mobile App Quick Start Guide

The GO 4 Schools Mobile App keeps you informed about any of your children who attend any school that subscribes to GO 4 Schools to ensure you can see how they are performing at school. The App is completely free of charge to both parents and students, where the school has a subscription to the GO 4 Schools App module and can be downloaded from:

App Store Google Play

Google Play and the Google Play logo are trademarks of Google LLC.

Apple, the Apple logo, iPhone, and iPad are trademarks of Apple Inc., registered in the U.S. and other countries and regions. App

Store is a service mark of Apple Inc.

What the App can show you?

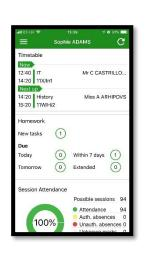
Currently you can view the timetable, homework and attendance information for your children. This includes looking in depth at the homework set, including attached documents. You will also receive a summary of new homework tasks at the end of the school day.

- 1. Tap on the App to open.
- 2. Type in your email address and password. This is the same email address and password you use to log into the GO 4 Schools website.
- 3. Click on 'log in'.

 If you are a first-time
 user, you will need to
 log into the website first
 to receive your
 password.



The homepage shows a student's current timetable and overview of the status of their homework.
Scroll down to see attendance information.
Tap on the timetable or homework to view more information.



The homework card allows you to filter by ongoing, extended, pending homework or history.

Tap on the specific homework you wish to view.



Detailed homework information is visible with attachments and weblinks.

If the school tracks homework you can see when a class teacher has ticked off the completion of homework tasks or marks if the work has been assessed.

Currently students cannot tick off homework tasks as complete.

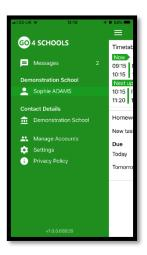




Tap on the menu in the top-left corner to access messages and settings.



From the menu you can view messages, or swap between schools and select individual students with GO 4 Schools accounts. Your settings can also be accessed from this menu.



In the message inbox tap on the message for more detail.

Your messages will be organised by date order and titled by areas such as Homework
Behaviour and detention notifications.



Here is an example of how a message might look.

Tap back on messages and then your child's name to return to the main screen.



From the main screen you can also tap on the timetable for more information.



You are then presented with today's timetable. You can tap or swipe to previous and future days at the top.





From the main screen scroll down to view attendance information. A chart displays the overall percentage attendance.



The App will also display detail about specific attendance marks including authorised and unauthorised attendance marks. Late marks are incorporated into the overall attendance marks and unknown marks are waiting for confirmation of the reason for the absence.

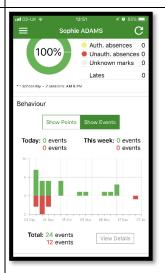
NOTE: There are two possible sessions in a school day, AM and PM.



Continue to scroll down the app to the Behaviour information. This will display a bar chart of both negative and positive behaviour points over time, the chart can be scrolled across throughout the year. Positive points are shown in green and negative points in red with a total points count.

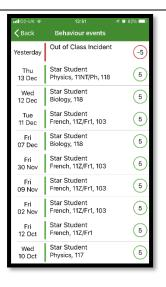


If prefer you can toggle the graph to show the number of events rather than points. This will allow you to see the number of positive and negative events recorded over time. Again, you can scroll the chart across and positive events are in green and negative events in red.



If you tap the 'details' button or tap in the white space around the behaviour chart you can then view the detailed event record for your child including the date, the subject, the event type and the associated points.

This is useful to see if positive or negative behaviour are occurring in certain lessons.



You can easily return to the main screen by using the '< back'.

Additional information will become available in the future if your school has access to different GO 4 Schools modules including attendance and behaviour data and notifications.