



# **OBHS KS4 Subject Information**

### GCSE Art

## Art, Craft and Design

Head of Faculty: Mrs J Woods



**Course Overview** 

### Why study .....?

GCSE Art is a great opportunity to explore your creative interests and develop various skills with a wide range of media.

You will learn the fundamentals of drawing and painting and be given the opportunity to fine tune your interests in a range of areas such as sculpture, clay, printing, batik and textiles, depending on your interest and motivations.

You will learn about the work of other artists and explore their ideas and themes to help develop your own practice to make cultural links.

The course is fun, hard work yet very rewarding when you realise what you can learn and create.







# **Course Overview**

Examination board: Edexcel

#### Examination and assessment:

The course is split into two units.

**Unit 1** is the portfolio which is worth 60% of your overall grade

**Unit 2** is the exam project which is worth 40% of your final grade.







# Equipment

Some basic essential equipment for Art will be needed and some non essential equipment is desirable but not essential if you wish to have the supplies at home to assist you in your work with ease.



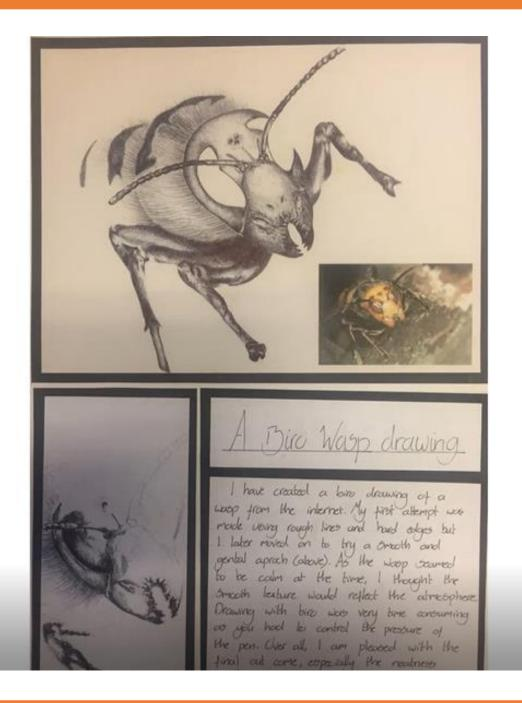
### **Essential:**


Tonal shading pencils Rubber/ sharpener/ ruler Fine liner(s) Glue Sketchbook

#### Non essential:

Acrylic paint Watercolour paint Paint brushes Colour pencils Pastels – oil or chalk












These care two block and whole permit demainers. The focus on the cak as m the white threading where we the shock focuper on the drawther stanles. Thomas lines were used for the out ter create a seeling of gentlemes unlike the shart that was filled, with olam case-haldhing to their about and unperdictable nature 1 like/ the difference between that this purposed and the bechniques used for them, buck on the should by the outs ares and the occurshing an the yours tochusen the sharna teeth. Che





arrot - I have constant a

drawing of a schurch perci partie from a secondary course on the referret. I chose a particle bounce they have a wide range of brigge schurs. My prese whereast percit was a particle of a flower on 1 throught that by drawing a portet, I would explore a difference when all restard form. To emote the particle I would able of logists of the particle I have presented on a emounter sections on the logist of calculate and through the second logit I burned it have be used a scorege of calculate and differences shade and secondaling for the

Coloured Penals

Partic has patients even atomating without a market of marks atter by them must a measure attigeneric in specify just the point Origing the occurst atomating and matter towards 1 band experience part the family. This many the 1 Press have to bould up the longers properly and create attigeners toward, drive they have a clear work array breaks, they have to bout an among longer.





